



Seizing Opportunity Through Risk Management

A practical risk assessment process for inclusive insurance providers and supervisors

Facilitators November 2018

Seth Eshun (Head of Supervision, National Insurance Commission, Ghana) Nigel Bowman (Chair of IAA Microinsurance Working Group)

Agenda

- Introduction to the risk assessment process
 - What is it and how does it work?
- Case study
 - Assess a product from industry and supervisory perspectives
- Wrap up
 - Lessons and feedback





Joint IAIS-IAA project

IAA Paper & Tool

Proportionate actuarial approaches to inclusive insurance markets

Product risks

Provider risks

IAIS Paper & Tool

Proportionate prudential approaches to inclusive insurance markets

Supervisory capability

Maturity of consumer market

Level of actuarial capability



Business and actuarial focus to address customer needs







Supervisory and market focus to address customer needs





Process

- Framework to apply to risk assessment and management issues
 - Spreadsheet tools and a 'language' to promote better discussion
 - Guiding principles rather than prescriptive approach -> wide application
- Focus on actuarial and prudential aspects
 - Decision makers get support understanding and using actuarial advice
- Outcomes support decision making
 - Inputs into broader decision making for product providers and supervisors

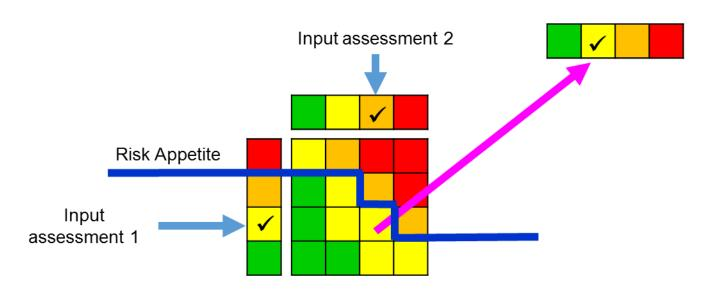




Key assessment tool

- Use a heat map concept to obtain results
 - Traffic lights green is good (low risk, good capacity), red is bad
- Iterative application do and review

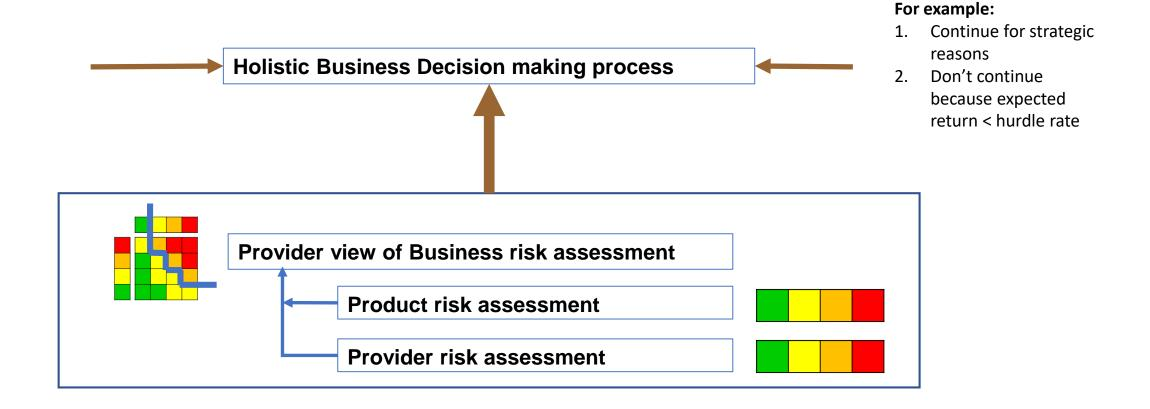
Output assessment







Framework – Product & Provider








Framework – product assessment

Step 1a: Product risk assessment

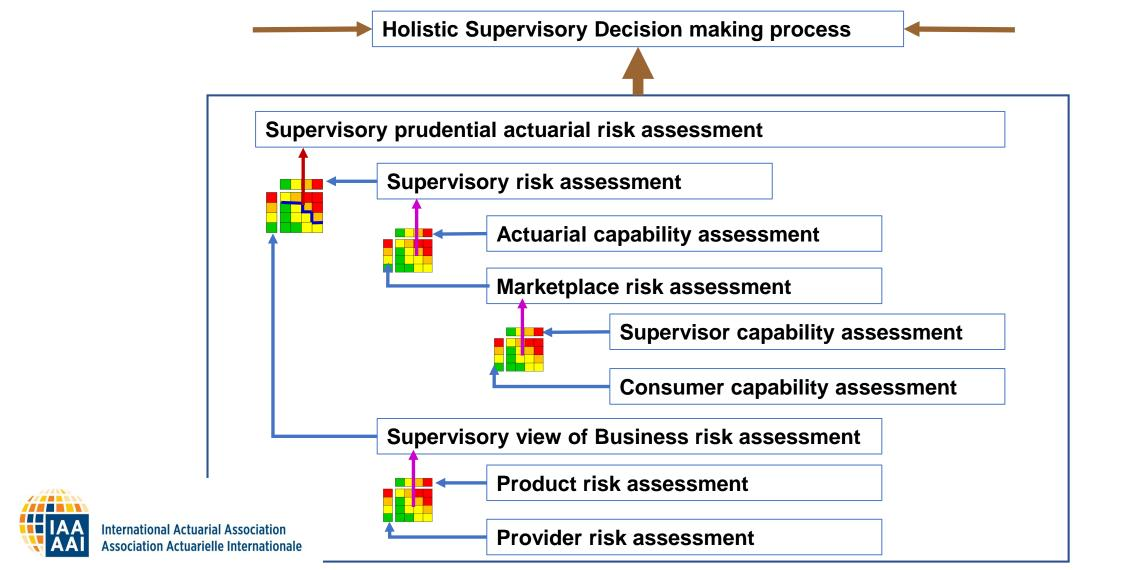
Name of product:	ABC
Type of product:	Composite Credit Life & Hospital Cash

	Product feature	Risk weight		Risk weight (converted to %)	Risk score (0, 1, 2, 3 or 4)	Weighted risk score (= risk weight x risk score)
1	Client insurance awareness and product understanding	High	4	18%	4.00	0.73
2	Sum insured: amount and predictability	High	4	18%	3.00	0.55
3	Insured event: frequency and predictability	Moderate	2	9%	3.00	0.27
4	Data: availability, quality and suitability	Moderate	2	9%	4.00	0.36
5	Product features: coverage term, deductible, exclusions, waiting period, guarantees, etc.	Moderate	2	9%	1.00	0.09





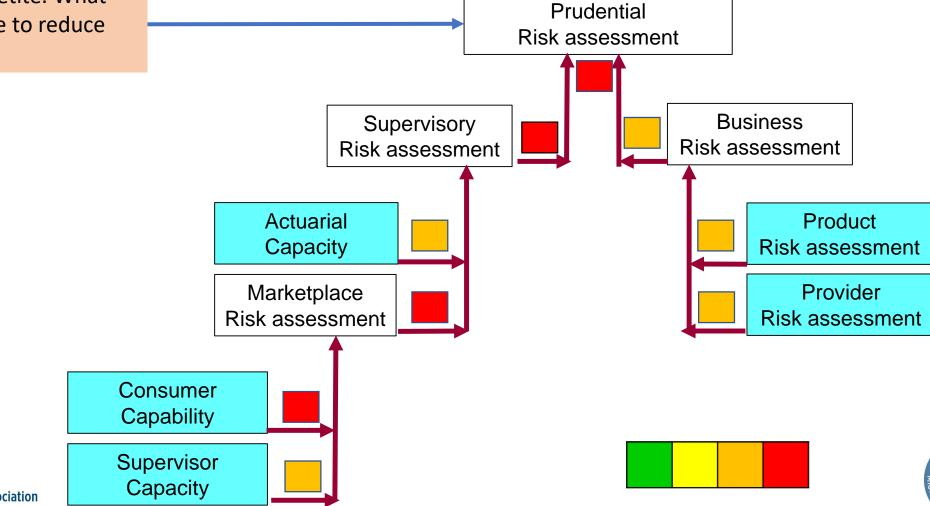
Framework & evaluation – Supervisor





Example initial assessment

Outside risk appetite. What actions can I take to reduce assessed risk?







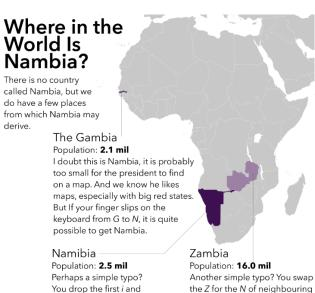
Example assessment with actions

International Actuarial Association
Association Actuarielle Internationale

Outside risk appetite. What **Prudential** actions can I take to reduce Risk assessment assessed risk? Supervisory capacity Business Supervisory Risk assessment Risk assessment • Improved reporting & data **Actuarial capacity Actuarial Product** Capacity Risk assessment • In-source temporary consulting services Marketplace Provider Risk assessment Risk assessment Consumer Capability Supervisor Capacity

Case study

- Mobile-based hospital cash product in the fictitious country of Nambia
- Two groups
 - 1. Industry / product provider
 - 2. Supervisor
- Initial assessments and feedback
- Tea break
- Identify interventions, redo assessment and feedback



Namibia and you have Nambia

you get Nambia.

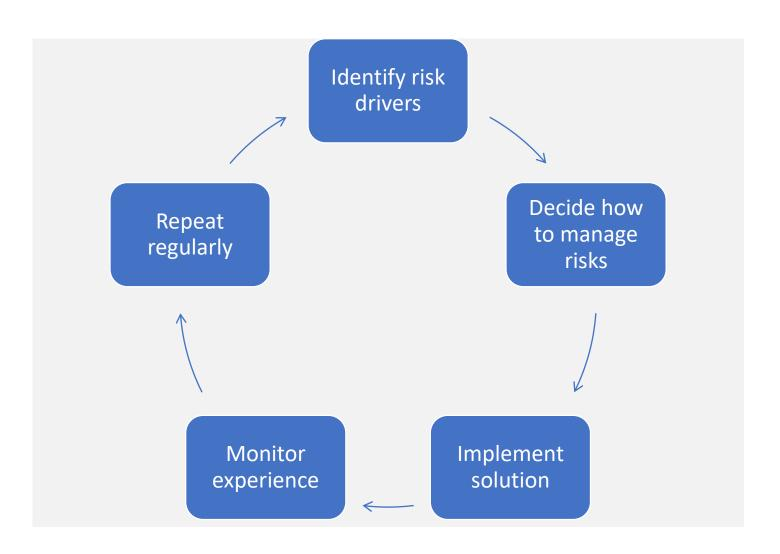


Wrap up

Lessons & feedback?

Key take-aways:

- Simple control cycle will help understand and manage risk.
- 2. This was one framework that can be used
 - Set risk appetite
 - Assess risks
 - Review and make changes
 - Use final assessment in business / supervisory decision making.



Thank you for your participation!

Seizing Opportunity Through Risk Management

A practical risk assessment process for inclusive insurance providers and supervisors

Seth Eshun: seshun@nicgh.org

Nigel Bowman: nigel@inclusivitysolutions.com





